

PRODUCT INFORMATION

Clone ID **DM55**

Target S protein RBD SARS-CoV-2 RBD **Synonyms**

Host Species Rabbit

Anti-SARS-CoV-2 RBD antibody(DM55); Rabbit Description mAb

Delivery In Stock **Uniprot ID** P0DTC2 Rabbit IgG IgG type Clonality Monoclonal

Applications ELISA; Flow Cyt

Recommended

Storage & Shipping

Background

Reactivity

ELISA 1:5000-10000; Flow Cyt 1:100 **Dilutions**

SARS-CoV-2

Purified from cell culture supernatant by affinity **Purification**

chromatography

Lyophilized from sterile PBS, pH 7.4. Normally 5 % Formulation & - 8% trehalose is added as protectants before lyophilization. Please see Certificate of Analysis Reconstitution

for specific instructions of reconstitution. Store at -20°C to -80°C for 12 months in lyophilized form. After reconstitution, if not

intended for use within a month, aliquot and store at -80°C (Avoid repeated freezing and thawing).

Lyophilized proteins are shipped at ambient

temperature.

SARS-CoV-2 (Severe Acute Respiratory Syndrome Coronavirus 2) also known as Covid19 (2019 Novel Coronavirus) is a virus that causes illnesses

ranging from the common cold to severe diseases. The spike protein is a type I transmembrane protein containing two subunits; S1 and S2. S1 mainly contains a receptor binding domain (RBD); which accounts for recognizing the cell surface receptor; ACE2. S2 contains basic elements needed for the membrane fusion. Recent publications indicate that S1-RBD domain can induce virus neutralizing-antibody and T cell

response.

Usage Research use only

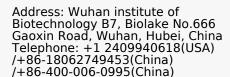
Conjugate Unconjugated

> All DIMA recombinant antibodies are genuinely generated by DIMA Biotech. They are all under patent application. Any protein sequencing or reverse engineering attempt is prohibited. We are

DIMA Disclaimer

actively scrutinizing all patent application to

ensure no IP infringement.



Email: info@dimabio.com Website: www.dimabio.com





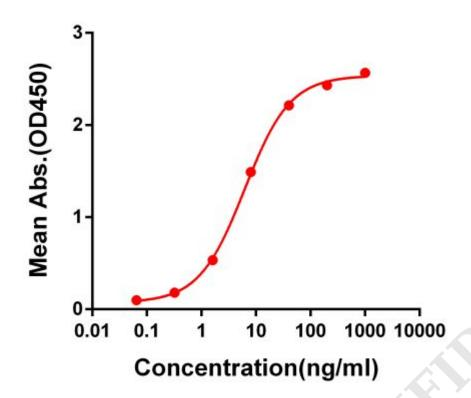


Figure 1. Elisa plate pre-coated by 2 μ g/ml (100 μ l/well) SARS-CoV-2 RBD protein can bind Rabbit Anti-SARS-CoV-2 RBD monoclonal antibody (**clone:DM55**) in a linear range of 0.1-100 ng/ml.

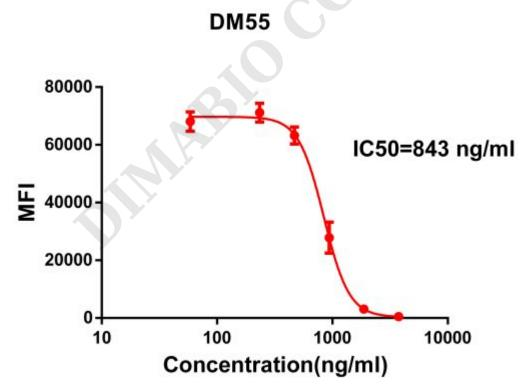


Figure 2. Competition flow cytometry assay demonstrating Rabbit anti-RBD monoclonal antibody (**clone: DM55**) blockade of SARS-CoV-2 (COVID-19) S protein RBD ($1\mu g/ml$, [getskuurl sku="PME100497"]) binding to Expi 293 cell line transfected with human ACE2. IC50=816.4ng/ml. The Y-axis represents the geometric mean fluorescence intensity (MFI) while the X-axis represents the concentration of IgG used.

Address: Wuhan institute of Biotechnology B7, Biolake No.666 Gaoxin Road, Wuhan, Hubei, China Telephone: +1 2409940618(USA) /+86-18062749453(China) /+86-400-006-0995(China)

Email: info@dimabio.com Website: www.dimabio.com

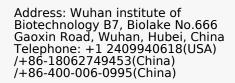


Anti-SARS-CoV-2 RBD antibody(DM55); Rabbit mAb

Cat. No. DME100055







Email: info@dimabio.com Website: www.dimabio.com

